Sabancı Holding

Investor Presentation: COVID-19 & BoD Update April 2020



Disclaimer

The information and opinions contained in this document have been compiled by Hacı Ömer Sabancı Holding A.Ş. ("Holding") from sources believed to be reliable and in good faith, but no representation or warranty, expressed or implied, is made as to their accuracy, completeness or correctness. No undue reliance may be placed for any purposes whatsoever on the information contained in this presentation or on its completeness, accuracy or fairness. This document contains forward-looking statements by using such words as "may", "will", "expect", "believe", "plan" and other similar terminology that reflect the Holding management's current views, expectations, assumptions and forecasts with respect to certain future events. As the actual performance of the companies may be affected by risks and uncertainties, all opinions, information and estimates contained in this document constitute the Holding's current judgement and are subject to change, update, amend, supplement or otherwise alter without notice. Although it is believed that the information and analysis are correct and expectations reflected in this document are reasonable, they may be affected by a variety of variables and changes in underlying assumptions that could cause actual results to differ materially. Holding does not undertake any obligation, and disclaims any duty to update or revise any forward looking statements, whether as a result of new information or future events. Neither this document nor the information contained within can construe any investment advice, invitation or an offer to buy or sell Holding and/or Its group companies' shares. Holding cannot guarantee that the securities described in this document constitute a suitable investment for all investors and nothing shall be taken as an inducement to any person to invest in or otherwise deal with any shares of Holding and its group companies. The information contained in this document is published for the assistance of recipients, but is not to be relied upon as authoritative or taken in substitution for the exercise of judgment by any recipient. You must not distribute the information in this document to, or cause it to be used by, any person or entity in a place where its distribution or use would be unlawful. Neither Holding, its board of directors, directors, managers, nor any of Its employees shall have any liability whatsoever for any direct or consequential loss arising from any use of this document or its contents.



Group's message

Health and well-being of our 60K+ employees is our priority

- Rapid response to COVID-19 outbreak
- Incident Management Team established headed by our CEO
- **Evaluating** COVID-19 related developments in real time and managing communications
- Aligning the **execution strategies** of group companies to respond to this ever-changing environment
- Focus on employee safety
- Int'l travel and visitors' entry to premises have been limited, emergency actions plans prepared
- Disinfected working and common spaces, 14-day quarantine initiated for recently-travelled personnel
- Working from home initiated, Sabancı Center Case Algorithm & Risk Action Plans have prepared
- Ensure business continuity
- Contingency plans/sensitivity analysis run to minimize economic impact of the crisis
- Monitoring developments on **global supply chain/markets** to assess/remediate the potential impact
- Uninterrupted services due to long-standing **tech infrastructure & digitalization** investments
- Strong liquidity position
- Robust balance sheet: TRY1.7bn net cash at the Holding level, 93% FX-denominated
- Strong liquidity and low leverage at the consolidated level: 2.2x Net debt/EBITDA as of end of 2019
- Short FX position at the consolidated level: >US\$400mn long FX position



COVID-19 Responses

Sustainability measures during the crisis

- Uninterrupted production and services particularly in the bank, energy and food retail businesses
 - Initiatives taken to cope with increased **e-commerce** demand on food and technology retail;
 - Optimize **supply chains** to ensure continuity of operations;
 - Dynamic **product portfolio** management by balancing changes in demand and suppliers' ability;
- Reduced cash outflows by cutting to non-essential spending and CAPEX, optimized working capital
 - Formed working capital, cost and liquidity management teams in every group company;
 - Adopted KPI based payment methodology with suppliers to better manage working capital;
 - Introduced FCF based **CAPEX** spending to keep the liquidity level unchanged;
- Improve liquidity to ensure the preservation of the robust balance sheet strength at the Group level
 - Run several stress tests to monitor, take necessary precautions to keep group's solid **liquidity**;
 - Evaluated and updated the **loan limits** and existing **credit facilities** for every group company;
 - Eliminated, otherwise limit, already very limited short-**FX positions**;
 - Introduced **cost-cutting** measures to maximize FCFs;
 - Applied and adopted government's **Economic Stability Shield program** (details p.23)



Group's opportunities

Post-crisis strategies and initiatives

Building materials Akçansa & Çimsa

Explore local/global consolidation opportunities

Reduce financing cost on higher global liquidity

Pursue market share gains in existing markets

Higher dispatch income on price volatility

Integrate digitalization in production processes

Diversify export markets

Explore logistics and port business

Energy

Enerjisa Distribution & Generation

Market share gains in non-regulated segment Increase in digital collection channel

Explore new revenue sources

Speed-up grid investments to increase returns

Pursue M&A options

Variable rent for scalability

Financial Services

Aksigorta & Avivasa

Digital channels and partnerships

Business model focusing on health consciousness

Collaboration with start-ups

Focus on remote and digital sales

Employ Digital CRM by utilizing data analytics

M&A opportunities in medium-size companies

Industrials Kordsa & Brisa Invest in products that sell to healthcare

Evaluate rapid approval processes in production

Improve global competitive positioning

Increase online sales platforms in tires Increase exposure in Vehicle maintenance services

Replace Far East exports with Europe

Retail

Carrefoursa & Teknosa

Intensify omni-channel / e-commerce penetration Align offers with altering consumer preferences

Reduce SKUs to efficiently manage inventory

Expand the variety of private labels

Redesign and improve workflows and processes



Group's strengths

Pillars of the Group to seize post-crises opportunities

Quick and sound reflexes

Immune to FX volatility

Robust B/S and liquidity

Strong fundamentals

Low leverage

No outstanding CAPEX

Low EU exposure

Defensive portfolio

Ongoing digitalization

Re-defined business units

Stronger governance

Sound long-term strategy

Management's rapid response on non-vital expense/CAPEX cuts and sound working capital management

Well hedged against currency volatility: >US\$400mn consolidated long FX position

TL1.7bn Holding net cash position (93% in FX and no debt) and c.TL10bn liquidity including all companies

Sustained margin improvement (2015-19 CAGR: +21% vs. 2015-19 CPI: +13%) and ROE (2015-19: +1.9pps)

Ample room for financing: 2.2x Net debt/EBITDA (YE2019) and low utilization of credit lines (~40%)

Heavy investment cycle at the Group level is completed

Low exposure to tough export markets (i.e. EU) and industries (i.e. consumer discretionary)

Regulated and non-cyclical businesses i.e. energy, food retail, non-life insurance

Technological and digital achievements already in place to enable future growth

Renamed and re-defined business units to capture adjacent industries, fields and businesses

New corporate governance structure that is ensuring better decision making process

A coherent strategy: "New Generation's Sabancı" that is already in action



Group's cyclicality exposure

Low: 41%

Moderate: 46%

Relatively low exposure to highly cyclical industries limits downside risk

Business	Share in NAV*	Low cyclicality	Moderate cyclicality	High cyclicality
Energy	21%			
Food retail	8%			
Other**	12%			
Banking	41%			
Financial services	5%			
Industrials	8%			
Building materials	4%			
Technology retail	1%			
	Energy Food retail Other** Banking Financial services Industrials Building materials	Energy 21% Food retail 8% Other** 12% Banking 41% Financial services 5% Industrials 8% Building materials 4%	Energy 21% Food retail 8% Other** 12% Banking 41% Financial services 5% Industrials 8% Building materials 4%	Energy 21% Food retail 8% Other** 12% Banking 41% Financial services 5% Industrials 8% Building materials 4%

^{*} Excluding Holding-only cash that constitutes 6% of the NAV. As of end of March 2020. ** Includes Philsa and Other small businesses.



Board of Directors' update

Corporate governance strengthened to increase independence and to change decision making architecture

The Board has unanimously voted in favor of the following resolutions:

- 1 Reduction of family members at the BOD
 - The Board has commenced a recruitment process to hire new non-executive members, with the final objective of the Board being composed of majority non-family members
 - Sakıp Sabancı Holding, our largest shareholder, nominated to the BoD, replacing Sevil Sabancı, represented by a finance professional, Saime Gonca Artunkal
- 2 Empower the management
 - Portfolio Management Committee is eliminated.
 - Corporate Governance, Remuneration and Nomination and Early Detection of Risk Committees, both chaired by independent members, are now responsible for some of the Portfolio Management Committee functions.



Business Units update

Strategic business units redefined to better achieve long-term strategies

Strategic Business Units are re-defined and renamed to **expand scope**:

- A Energy and Industry Groups' role definitions have renewed covering necessary adjacencies
- B Insurance Group renamed as Financial Services Group
- © Cement Group renamed as **Building Materials Group**
- D Human Resources Group renamed as **Human Capital & Sustainability Group**
- E Brisa CEO appointed as President of Industrial Group



Sabancı Holding Appendix



New Generation's Sabancı

Building "New Generation's" Sabance

Sabanci Holding Energy and utilities Industrials Financial Services Digital Businesses Growing Organic Regulated Asset Base (RAB) Growth in Composites Continued organic growth the Core expansion Digital Global white cement leadership Transformation Opportunistic renewable generation in Core and inorganic RAB expansion (Teknosa, Carrefoursa) Cybersecurity Others – Fintech Distributed generation **Adjacencies** Opportunistic brownfield investments through to Explore Smart grid Flexible electronics Insuretech Corporate E-charging and energy efficiency services Venture Capital Digital bank Industrial resins (CVC) Storage solutions Ready-mix concrete value chain optimization Holding **Value Creation Through Sabancı Ecosystem Dynamic Portfolio Management Performance Culture** Value Add Clear guidelines for Capital Allocation Granular understanding and prioritization of Challenging performance management system Link between trends and industry cycles with strategy Effective, accountable Company BoDs potential, tangible ecosystem projects and capital allocation Incentive structure awarding high performance Agile, cross-functional teams for implementation Operational Excellence Maximize value through corporate restructurings and Holding governance structure for ecosystem divestitures management

Enablers

Digital and Data Analytics

Talent and Culture

Governance, Social Responsibility & Environment



The focus for New Generation's Sabanci

- 90+ years of creating market leaders in large and growing business areas, evolving through dynamic portfolio management and leveraging our industrial heritage and the experience of our JV partners
- Strong financial track record of real growth and returns
- Robust balance sheet, cash generation and distribution

"New Generation's" Sabancı

- Focusing and growing the core while exploring opportunities in adjacencies and digital
- Creating Holding value add by leveraging
 - Performance Culture
 - Opnamic portfolio management and capital allocation
 - **Eco-system**



Group companies' responses

Portfolio companies' responses to COVID-19

Energy

Enerjisa Enerji

- Focus on the power flowing for 9.6mn customers and vital sites like hospitals
- Measures introduced to protect power supply for critical national infrastructure and public service sites
- New network upgrade projects postponed unless required to keep standard service
- Limited negative impact expected on revenues, as Distribution revenues are not linked to energy consumption and Retail customer portfolio is skewed towards the virtually unaffected residential segment

Enerjisa Üretim

- Power plants continue to operate with minimum disruptions
- Actions taken to limit the cash outflows and to preserve liquidity
- No notable impact expected on 2020 EBITDA

Food retail

Carrefoursa

- As a provider of necessities, the priority is to ensure continuity of the business
- Dynamic portfolio management in-line with supply and demand
- Supply chain is being closely monitored to avoid shortages
- Constantly evolving health & safety measures on the supply chain, social distancing in stores
- Demand has been unprecedented both in store and online
- Aim is to expand online capabilities to meet increased demand
- Non-essential CAPEX has postponed

Other

Philsa

- To date, the company has seen no material impact on its performance and current trading remains in line with expectations
- Philsa continues to monitor the situation very closely, its supply chain, and it is building contingency stocks to guarantee a seamless service to customers



Group companies' responses

Portfolio companies' responses to COVID-19 cont'...

Banking

Akbank

- Teams are divided and transferred to separate locations to ensure full continuity of service
- All necessary tests on the Bank's infrastructure to support an efficient remote work model and constant network access have been carried out. Our online capacity is prepared to weather any unforeseen challenges.
- Travel for business and training purposes has been suspended, and employees have been given the necessary warnings with regard to any personal travel.
- Focus on relative strengths such as high liquidity, strong capital structure, low cost to income ratio (CIR), low leverage prevailed
- Ensuring all activities without interruption thanks to advanced digital infrastructure.

Financial Services

Avivasa

- Medical and sanitary precautions introduced
- Review of prioritization in IT project portfolio and expenditures for the rest of the year
- Stress scenario tests are run for solvency and liquidity risks in order to secure the strength and resilience of the balance sheet and capital against market volatility

Aksigorta

- The impact of non-life insurance claim frequency is dropping, positive.
- Closely monitoring (i) operational impact, (ii) deterioration in macroeconomic outlook on new business volumes especially individual segment and (iii) the change in asset prices and financial conditions



Group companies' responses

Portfolio companies' responses during COVID-19 cont'...

Building Materials

Akçansa

- Facing lower volumes/demand and impacted by weekend curfews
- Expecting demand decline mainly in 2Q
- Action plan launched to reduce nonessential expenditure for immediate execution in all locations
- Expecting to benefit from strong liquidity to navigate the period

Çimsa

- Experiencing disruptions on governmental policies in various countries but all terminals are operational as of now
- · Reducing non-essential expenditures
- The construction sector is disrupted in most of the markets. Expecting fairly limited impact in Turkey but somewhat higher volume impact in export markets

Industrials

Kordsa

- Partial production interruption various plants; Brazil, Turkish, Thailand and the US plants
- Focus is to maintain liquidity and monitor ongoing CAPEX and working capital to drive operational efficiency
- Applied for several government incentives in Turkey and eyeing measures in other countries

Brisa

- Demand affected by the reduced vehicle production globally, and plant closures
- Production will begin in April 20th with 50% CUR given the current demand dynamics
- Multiple plant closures by Bridgestone Co. to align supply/demand
- Initiatives taken to manage cash flow, liquidity and working capital by focusing on inventory and receivables

Technology retail

Teknosa

- All stores were shut-down by March 22nd, only online and corners in 19 Carrefoursa stores are active
- Major focus on seamless supply chain operations, liquidity and working capital
- Personnel directed to warehouse, dark stores operated as hub for online. Also directed to support Carrefoursa operations



Sabancı Holding Executive Leadership, redefined



Cenk Alper
Board Member and CEO
Started his career in 1992
Joined Sabancı Group in 1996
Appointed as the CEO of Kordsa in 2013
President of the Industrial SBU between 2017 and 2019
Appointed as the CEO of Sabancı Holding, August 2019



Barış Oran – CFO 24 years of US and International Experience 13 years within Sabancı Group CFO of Holding Company since 2016



Tamer Saka – Building Materials
First joined Sabancı Group in 2004
Served as the CEO of Kibar Holding between 2014-2018
President of the Cement Group since 2018



Eyüp Engin – Banking
Joined Akbank in 1978
Head of Internal Audit in 2007
Served on BoD of subsidiaries in 2017-2019
Elected as Executive Board member in 2019



Kıvanç Zaimler – Energy Started his career in 1992, joined Sabancı Group in 2008 Appointed as the CEO of Enerjisa Enerji in 2016 President of the Energy Group since 2018



Haluk Dinçer – Financial Services
24 years within Sabancı Group
Served as Retail and Insurance Group
President from 2011 to 2016
President of the Insurance Group since 2016



Cevdet Alemdar – Industry

27 years within Sabancı Group

Kordsa Global's Tech.&Market Development VP, 2010-13

CEO of Brisa, Bridgestone Sabancı JV Tire Co. since 2017

President of the Industry Group since 2020



Hakan Timur – Human Capital &
Sustainability
22 years of Human Resources Expertise
President of the HR Group since 2018



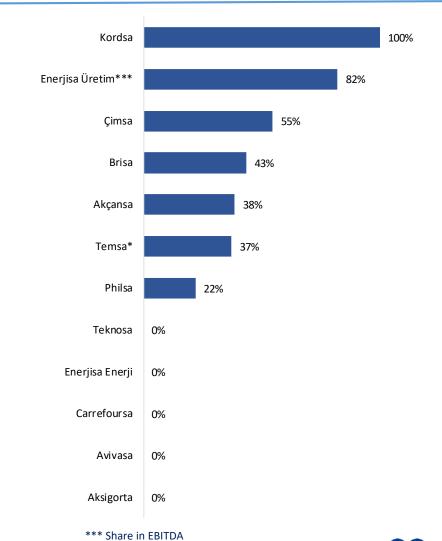
Sabancı Holding Discount to NAV* and FX linked Revenues

Sabanci Holding Discount to NAV*

USDmn	Direct			Mar-2020 Value of		Dec-2019 Value of	
Companies	Stakes (%)*	Valuation Method	Мсар	Stake	% of NAV	Stake	% of NAV
Akbank	40,8%	Market value	4.428	1.805	38,3%	2.891	46,5%
Enerjisa Enerji	40,0%	Market value	1.218	487	10,4%	587	9,5%
Aksigorta	36,0%	Market value	216	78	1,7%	113	1,8%
Avivasa	40,0%	Market value	364	146	3,1%	169	2,7%
Akçansa	39,7%	Market value	205	81	1,7%	128	2,1%
Çimsa	54,5%	Market value	130	71	1,5%	113	1,8%
Brisa	43,6%	Market value	334	146	3,1%	213	3,4%
Kordsa	71,1%	Market value	281	200	4,2%	304	4,9%
Carrefoursa	50,6%	Market value	682	345	7,3%	281	4,5%
Teknosa	60,3%	Market value	102	61	1,3%	47	0,8%
Total Listed				3.420	72,7%	4.845	78,0%
Enerjisa Üretim	50,0%	1.0 x Book Value	913	456	9,7%	511	8,2%
Philsa	25,0%	Analyst Estimates*	1.508	377	8,0%	422	6,8%
Other		1.0 x Book Value		154	3,3%	153	2,5%
Total Non-listed				987	21,0%	1.086	17,5%
Total				4.407	93,7%	5.932	95,5%
Sabancı Holding Net	t Cash			299	6,3%	279	4,5%
Sabancı Holding NA	V			4.706	100,0%	6.211	100,0%
Sabancı Holding M	сар			2.324		3.274	
Sabancı Holding Dis	-			-50,6%		-47,3%	

Source: Bloomberg, Sabanci Holding Finance Department

Share of FX linked Revenues in Total Revenues

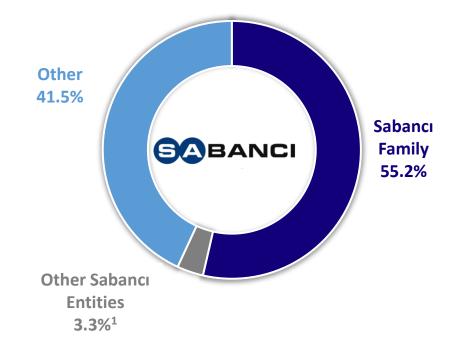




^{*#} of Analyst Estimates: 14

An effective shareholder structure to maximize value creation

Shareholder base





2019 – Financial performance snapshot



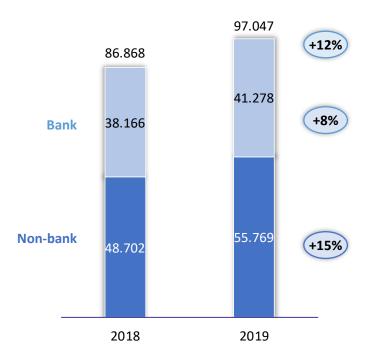
TLm

Combined EBITDA¹

TLm

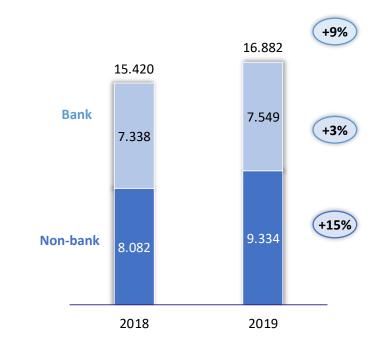
Consolidated Net Income

TLm

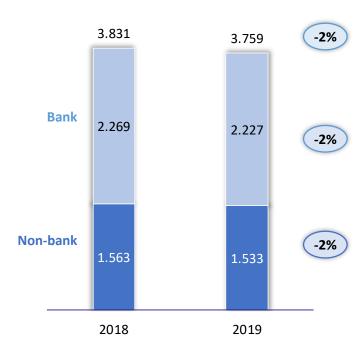


Stronger FX linked revenues

Higher renewable generation volume in energy



Strong Energy Generation profitability



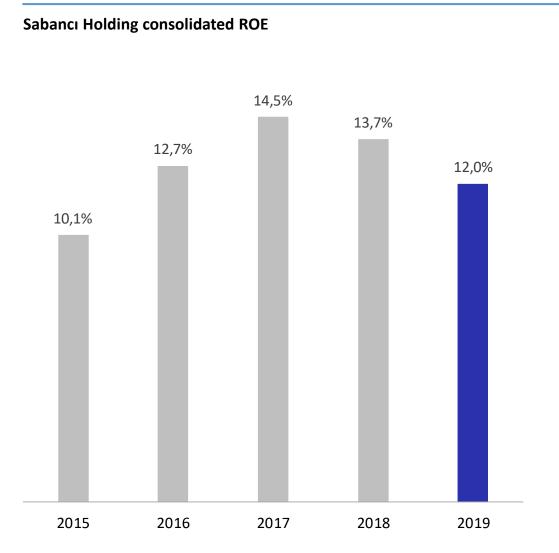
Strong contribution from energy businesses offset by lower FX gain at holding level

Effective FX management to protect returns from volatile TL movements – 308 million USD Long Consolidated FX Position



Favorable trend in Return on Equity on improved capital allocation and performance focus

Return on Equity

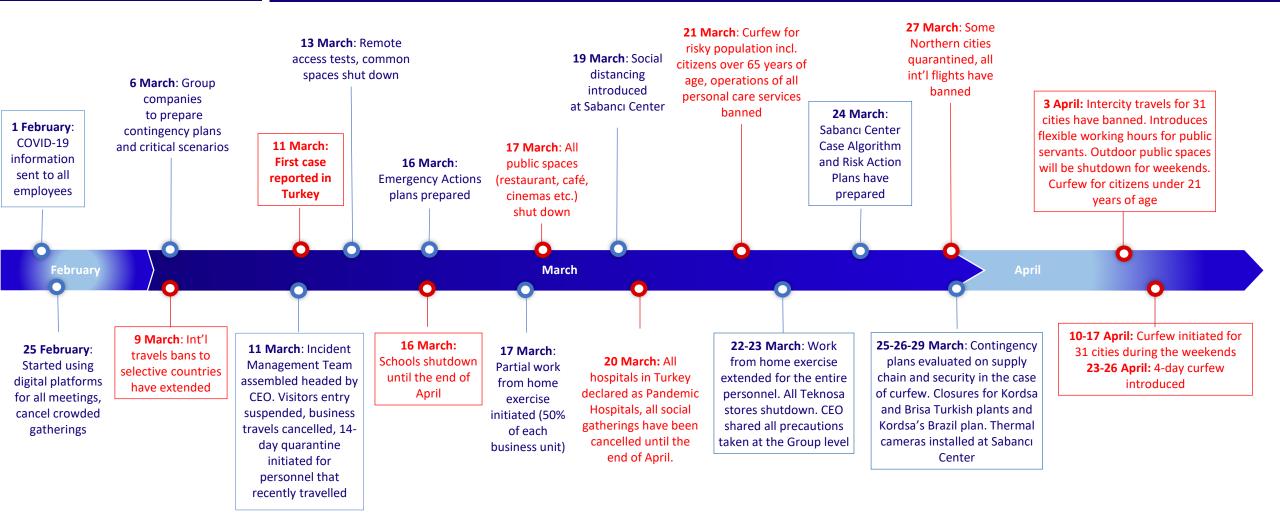


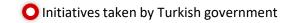
Segment ROE ¹	2015	2016	2017	2018	2019	15-19 Δ ppts	Equity Share ²
Energy	0.4%	3.0%	4.6%	11.4%	18.2%	+17.8%	17.3%
Cement	22.8%	21.0%	14.6%	11.4%	0.4%	-22.5%	3.3%
Industrials	25.9%	30.4%	25.4%	18.7%	18.9%	-7.0%	7.5%
Insurance	17.2%	26.0%	27.8%	33.9%	39.1%	+21.9%	1.8%
Retail	n.m.	n.m.	n.m.	n.m.	n.m.	n.m.	0%
Banking	12.1%	16.0%	16.2%	13.6%	10.9%	-1.2%	64.9%
Consolidated ROE	10.1%	12.7%	14.5%	13.7%	12.0%	+1.9%	

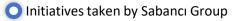
- 1. Excludes one-offs, bank results are BRSA based
- 2. Equity share attributable to Other segment = 6.0%



Government's and Group's quick health related responses

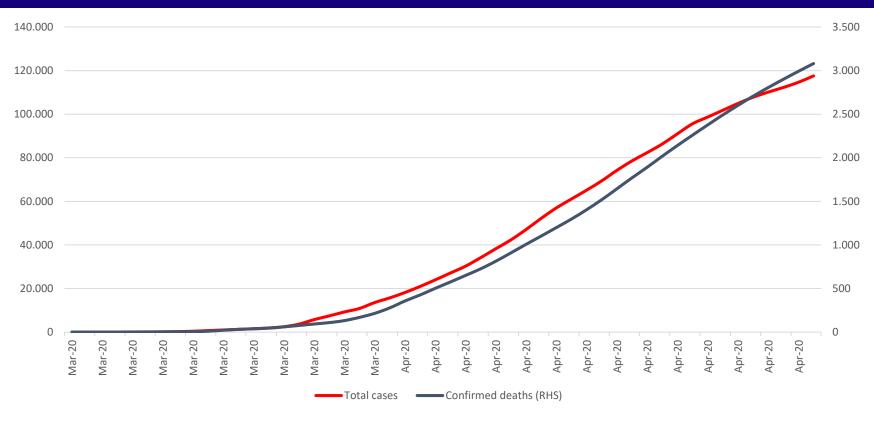








COVID-19 Evolution in Turkey



Source: Ministry of Health. Data as of 22 April 2020.

- Total cases and total confirmed deaths reached **117,589** and **3,081** on **April 29**, respectively.
- Total tests reached **991,613** since April 29th. 10K and 20k tests/day barrier breached on March 30thand on April 5th, **30k** and **40k** tests/day barrier breached on **April 10th and on April 16th**.
- New daily cases constituted 12% of new daily cases on average since March 17th. Peak was 27% on March 27th and trough was 7% on April 25th.

Government's Economic Stability Shield Program and other measures

Government's measures: **1)** announced 19-point stimulus package (Economic Stability Shield), which is worth TL100bn, or about 2.3% of GDP (details below), **2)** CBT cut rates by a total 300bps to 8.75%, **3)** enabled state banks to provide loans with 7.75% interest, **4)** relaxed NPL provision for banks and introduced 25% dividend pay-out cap.

- Delaying of taxes and social security premiums for certain sector (i.e. retail, iron & steel, auto) for 6 months
- Cancelling of the newly-introduced accommodation tax until November;
- Postponement of servitude and proceed share payments in hotel rentals due for 2Q by six months;
- Lowering of VAT on domestic air travel from 18% to 1% for a period of three months;
- Delaying of loan principal and interest payments, for 3 months and offering additional financial support;
- Pledging stock financing assistance to exporters to maintain capacity utilization during slowdown;
- Delaying of loan principle and interest payments of artisans & craftsmen to Halkbank for 3 months;
- Raising of the Credit Guarantee Fund limit to TL50bn from TL25bn and prioritizing SMEs;
- Incentivizing the rollout of loan packages with favorable conditions for social purposes;
- Raising the loan-to-value in mortgages for houses worth less than TL500k to 90% from 80%;
- A footnote of "force majeure" to be included to the companies' loan record history;
- Continuing of minimum wage support;
- Promoting flexible and remote work in the legal framework;
- Providing temporary wage support (short working allowance up to 1.5x minimum wage), for the companies with interrupted operations;
- Increasing of the lowest pension payment to TL1,500, from around TL1,260;
- Pledging to pay holiday bonuses to pensioners (originally due in May) in April;
- Assigning additional TL2bn for financial assistance to households in need;
- Increasing the compensatory working time to 4 months;
- Implementing a periodic monitoring program for social services & citizens above 80 years old.



Investor relations key contacts

investor.relations@sabanci.com

Kerem Tezcan Investor Relations Director

<u>ktezcan@sabanci.com</u> +90 212 385 81 75

